

## **PLU COSTINGS SETUP**

PLU Costings is where you create the recipes on **ALL PLU items**.

**Create Target GP** percentages on your products to see if your management team is achieving their targets.

PLU Costings is also vital for **Raw Material Usage Reports** as well as any Theoretical Sales report.

From Pilot Admin, select Costing and PLU Costing.

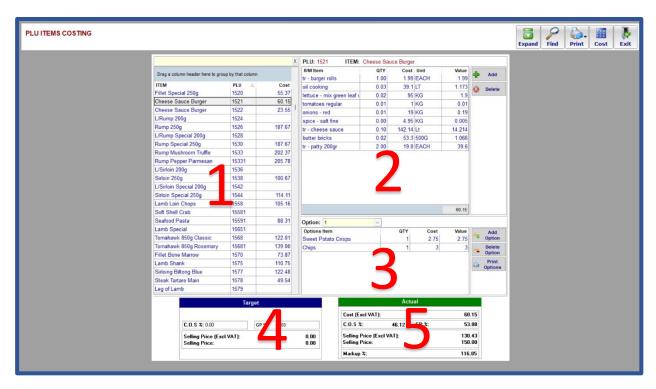




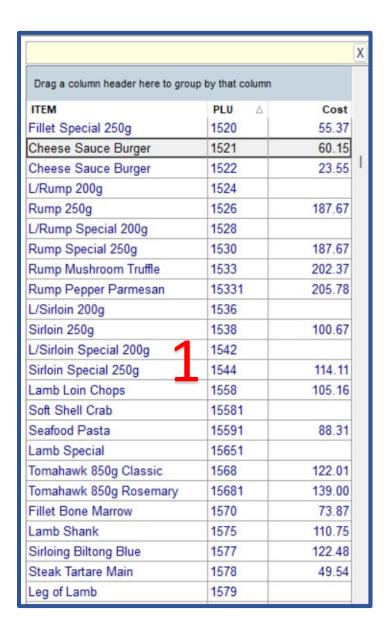
This will open the PLU Items Costing Window.



## Understanding the PLU Item Costing Window Layout





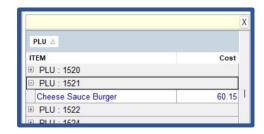


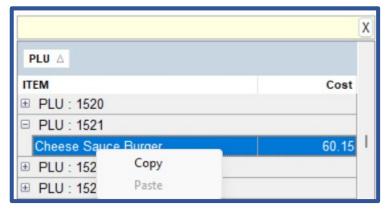
1: This is your **PLU listing**. Selling items and their Modifiers need to be costed correctly.

The PLU costings impact your Raw Material Stock Reports and all Theoretical Sales Reports.

Once costed here, it will **update the unit cost** in the **PLU file**. PLU's that are hidden in the PLU file will not reflect here.

You can sort the listing by clicking on one of the headings or group the list by dragging a heading into the grey section. The yellow bar at the top is your search bar.





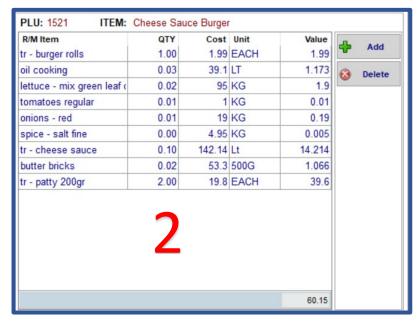
If you have items following a similar recipe, you can right click on a PLU and copy its recipe over to the other PLUs.



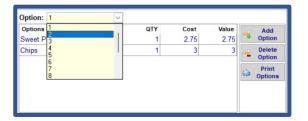
2: This window shows the **recipe/costing** of the selected PLU. Cost prices here are updated via purchasing when selecting to update the cost price of an item. Logic dictates that purchasing needs to be done correctly to keep your PLU costs correct and up to date. If your stock undergoes manufacturing and portioning, the PLU must be costed to the final manufactured/portioned ingredient and not the purchased ingredients. This is because the cost of the manufactured/portioned item will differ from the purchased items cost. Quantities entered here must be inputted according to the unit.

Ingredients that are standard in the making of this PLU must be included in this recipe.

To load a new ingredient, click the (+) Add button. This will give a list of your master file. Tick Show hidden item to display hidden master file items as well. Search for the item, and once selected click the OK button to include it in the costing. Enter in the quantity required. Use the Delete button to delete ingredients.









3: Any non-standard ingredient, i.e., the customer options/modifiers must be loaded in the **option window** of the PLU costings.

Some PLU's may have more than one option.

As an example, **Option 1** would be a choice of starch. **Option 2** a choice of sauce.

You would need to click the dropdown arrow by option, select 2, and load the different modifier sauces the customer can choose.



To view the total cost of the PLU including the different customer options, click on the **Print Options** button and follow the **PLU Costing Wizard**.





3-BRAND: None PLU: 1521 ITEM: Cheese Sauce Burger PRICE: 150 BASE COST DETAILS	101	AL COST: 62 COS: 48 GP: 51	.22%	MARKUI	9: 107.38%	
PRICE: 150			. / O /n	MARKUP: 107.38%		
BASE COST DETAILS						
ITEM	QTY	UNIT	U/COST	VALUE	COST (%)	
tr - burger rolls	1.000	EACH	1.99	1.99	1.33	
tr - patty 200gr	2.000	EACH	19.80	39.60	26.40	
tr - cheese sauce	0.100	Lt	142.14	14.21	9.48	
butter bricks	0.020	500G	53.30	1.07	0.71	
lettuce - mix green leaf only	0.020	KG	95.00	1.90	1.27	
tomatoes regular	0.010	KG	1.00	0.01	0.01	
onions - red	0.010	KG	19.00	0.19	0.13	
spice - salt fine	0.001	KG	4.95	0.01	0.00	
oil cooking	0.030	LT	39.10	1.17	0.78	
OPTIONS						
PLU ITEM		QTY	U/COST	VALUE	COST (%)	



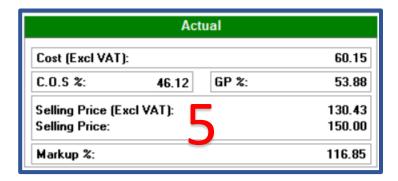
4: The **Target Window** allows you to input a target GP% or C.O.S %.

This will help you see if your management team are achieving your desired targets. You can pull a report on target vs actual. The Actual window will also turn red if the target is not being achieved.

You can also use the targets to give you a recommended selling price if you are creating a new PLU and are unsure what to sell it at.



5: The **Actual Window** will show you your Cost of the PLU, GP %, C.O.S % and your markup %.

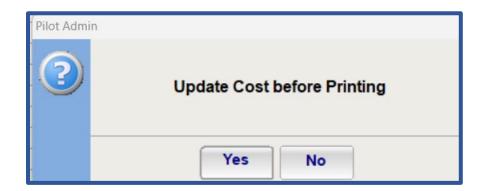




## **PLU Costing Reports**



Click the print button to view PLU Costing Reports. You will be asked if you wish to **update your costings**. Select Yes and wait for the update to finish.



Select which report to print.



PLU ITE	ding date: 14/11/2023							
Sub-Brand	Plu	Item	Price	Qty	Unit	Cost	Value	Cost (%)
None	0009	Singleton Tailfire	40.00					
			singleton tail fire	0.033	750ML	245.00	8.08	20.21
							8.09	20.21
None	0011	Stuffed Mushroom Starter	89.00					
			garnish plu costing	1.000	KG	2.00	2.00	2.58
			lemons	0.060	KG	5.66	0.34	0.4
			basmati rice - cooke	0.050	KG	34.76	1.74	2.2
			calamari portion 125	1.000	PORT	30.83	30.83	39.8
							34.91	45.1
None	0013	Calamari Starter	109.00					
			dressing - salad vin	0.050	1000ML	86.94	4.35	4.59
			tomato - cherry	0.030	KG	63.33	1.90	2.00
			cucumber	0.050	KG	66.50	3.32	3.5
			olive calamata tuna	0.050	KG	55.65	2.78	2.9
			spice - pepper black	0.002	KG	56.95	0.11	0.1
			spice - salt fine	0.002	KG	4.95	0.01	0.0
			flour - cake	0.020	KG	14.36	0.29	0.3
			calamari portion 125	1.000	PORT	30.83	30.83	32.5
							43.60	46.0



PLU ITE	J ITEM COST TARGET vs ACTUAL Trading date: 14/11/2									14/11/2023
Sub-Brand	Item	Actual Cost	Cost% Target	Cost% Actual	GP% Target	GP% Actual	Suggested Selling	Actual Selling	Diff Actual vs Target	Actual Markup %
PLU: 1518										
None PLU: 1519	L/Fillet Special 200g	0.00	0.00	0.00	0.00	100.00	0.00	195.00	195.00	0.00
None PLU: 1520	Fillet Camembert	92.03	35.00	36.62	65.00	63.38	302.38	289.00	-13.38	173.07
None PLU: 1521	Fillet Special 250g	55.37	0.00	24.59	0.00	75.41	0.00	259.00	259.00	306.75
None PLU: 1522	Cheese Sauce Burger	60.15	48.00	46.12	52.00	53.88	144.11	150.00	5.89	116.85
None PLU: 1524	Cheese Sauce Burger	23.55	0.00	21.67	0.00	78.33	0.00	125.00	125.00	361.55
None PLU: 1526	L/Rump 200q	0.00	0.00	0.00	0.00	100.00	0.00	125.00	125.00	0.00
None PLU: 1528	Rump 250q	187.67	0.00	155.27	0.00	-55.27	0.00	139.00	139.00	-35.59
None PLU: 1530	L/Rump Special 200q	0.00	0.00	0.00	0.00	100.00	0.00	145.00	145.00	0.00
None	Rump Special 250g	187.67	0.00	98.55	0.00	1.45	0.00	219.00	219.00	1.47
PLU: 1533 None	Rump Mushroom Truffle	202.37	19.00	101.63	81.00	-1.63	1224.87	229.00	-995.87	-1.60

PSH Matts Grill 2 PLU ITEM COST/PRICE SUMMARY Trading date: 14/11/2023											
Sub-Brand	Item	U/Cost (excl. VAT)	GP(%)	Act. Price(excl. VAT)	Act. Price(incl. VAT)	Markup(%)	R/Retail(Incl. VAT)				
PLU: 0017											
None	Leopard's Leap White	58.52	65.49	169.57	195.00	189.76	0.00				
PLU: 0019											
None	Steenberg Nebbiolo	204.00	59.20	500.00	575.00	145.10	0.00				
PLU: 0020											
None	Morgadia Da Torra	0.00	100.00	200.00	230.00	0.00	0.00				
PLU: 0021											
None	GIs Lourensford The Dome	121.89	-55.75	78.26	90.00	-35.79	0.00				
PLU: 0022											
None	Surg Still 1L	19.50	65.50	56.52	65.00	189.85	0.00				
PLU: 0023	00	10.50	05.50	50.50	05.00	400.05					
None	Surg Spark 1L	19.50	65.50	56.52	65.00	189.85	0.00				
PLU: 0024 None	Cura Still E00ml	13.00	61.67	33.91	39.00	160.87	0.00				
PLU: 0025	Surg Still 500ml	13.00	01.07	33.91	39.00	100.87	0.00				
None	Surg Spark 500ml	13.00	61.67	33.91	39.00	160.87	0.00				